

Sure Coat[®]/Encore[®] Automatic Gun Mounting Assemblies

Description

This instruction sheet provides a parts list for the mounting assembly used with Sure Coat® and Encore® automatic powder spray guns. The mounting assembly provides a stable and versatile system for gun mounting and is adjustable for a variety of gun positions and booth depths.

NOTE: Refer to the *Installation* section of the Sure Coat and Encore automatic spray gun manuals for mounting assembly installation instructions.

See Figure 1.

The automatic guns slides into the sleeve (3). The adjustable clamp (2) attaches onto a gun stand, oscillator, or reciprocator. The handle (1) and screw (4) allow for positioning of the gun.

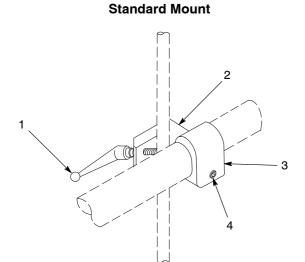
Parts

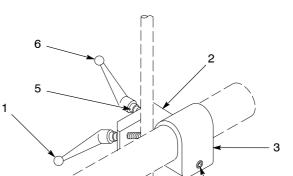
To order parts, call the Nordson Finishing Customer Support Center at (800) 433-9319 or contact your local Nordson representative.

© 2015 Nordson Corporation Part 1605603-01

Tube-Mount Gun Mounting Assemblies

All mounting assemblies are optional.





Pivoting Mount

Figure 1 Gun Bar Mounts for Tube-Mount Guns

Standard Mount Assembly

Item	Part	Description	Quantity	Note
_	1010717	MOUNT, assembly, Sure Coat automatic gun	1	
1	248957	HANDLE, adjustment, ³ / ₈ -16 x 1.77 in.	1	
2		MOUNT, clamp, automatic gun	1	
3		MOUNT, sleeve, automatic gun	1	
4	981561	• SCREW, socket, ³ / ₈ –16 x 1.00 in., zinc	3	

Pivot Mount Assembly

Item	Part	Description	Quantity	Note
_	341756	MOUNT, tube holder, assembly	1	
1	248957	HANDLE, adjustment, ³ / ₈ –16 x 1.77 in.	1	
2		MOUNT, clamp, automatic gun	1	
3		MOUNT, sleeve, automatic gun	1	
4	981561	SCREW, socket, ³ / ₈ -16 x 1.00 in., zinc	3	
5	983061	WASHER, flat, 0.406 x 0.812 x 0.065 in., zinc	1	
6	249074	HANDLE, adjustment, ³ / ₈ –16 x 2.75 in.	1	

Part 1605603-01 © 2015 Nordson Corporation

Bar-Mount Gun Mounting Assemblies

3-ft Gun Bar Assembly

See Figure 2.

Item	Part	Description	Quantity	Note
_	341726	3-ft GUN BAR, aluminum, 1.25-in. OD, assembly	1	
1	248669	BODY, adjustable mounting	1	
2	327733	SLEEVE, locking, 1.25-in. diameter	1	
3		CAP, plug	1	
4	327732	BODY, locking, 1.25-in. diameter	1	
5	327703	ROD, adjusting, aluminum, 1.25-in. OD x 3 ft	1	
6	248957	HANDLE, adjustment, ³ / ₈ -16 x 1.77 in.	1	
7	983061	WASHER, flat, e, 0.406 x 0.812 x 0.065 in., zinc	1	
8	249074	 HANDLE, adjustment, ³/₈-16 x 2.75 in. 	1	

4-ft Gun Bar Assembly

See Figure 2.

Item	Part	Description	Quantity	Note
_	341727	4-ft GUN BAR, aluminum, 1.25-in. OD, assembly	1	
1	248669	BODY, adjustable mounting	1	
2	327733	SLEEVE, locking, 1.25-in. diameter	1	
3		CAP, plug	1	
4	327732	BODY, locking, 1.25-in. diameter	1	
5	327704	ROD, adjusting, aluminum, 1.25-in. OD x 4 ft	1	
6	248957	HANDLE, adjustment, ³ / ₈ -16 x 1.77 in.	1	
7	983061	WASHER, flat, e, 0.406 x 0.812 x 0.065 in., zinc	1	
8	249074	HANDLE, adjustment, ³ / ₈ -16 x 2.75 in.	1	

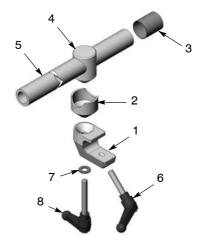


Figure 2 Gun Bar Mounts for Tube-Mount Guns

© 2015 Nordson Corporation Part 1605603–01



Part 1605603-01 © 2015 Nordson Corporation